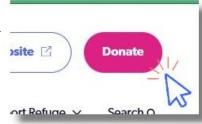
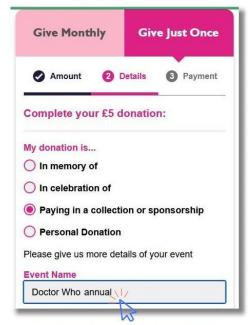
To donate to Refuge, please visit www.refuge.org.uk, and then _____ click on the DONATE button, located at the top of the page. site [2]





You will then be given a choice of 'Give Monthly' or 'Give Just Once'.

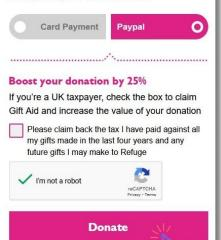
We chose 'Give Just Once', and then enter or choose the amount you would like to donate, and then press DONATE.

Please note that a **minimum** £5 donation to Refuge, is required to gain access to the ordering links for **BOTH** of the exclusive covers.

select option 'Paying in a collection or sponsorship', and in the box that reads 'Event Name', type 'Doctor Who annual.

You will then need to enter your personally information in the appropriate fields, and then click the 'continue' button.





Refuge

Complete your £5 donation:

man

You can donate using VISA, MASTERCARD, or PAYPAL.

Once you have done this and entered in your payment details, you then click on the **Donate** button.

Once you've followed all the on screen instructions and your donation is complete, you will then receive an email from Refuge thanking you for your Donation.

2:51 pm Your donation to Refuge : Thank you so much for your do. .

This email is your proof of donation, you will need to forward this email to 'doctorwhoannual@aol.co.uk' with REFUGE DONATION - in the subject bar - don't worry no personal, payment or bank information is included in this email.

We will then reply to you with the ordering links to the two exclusive covers.

please note that replies may take up to 24hrs, if you have not received your email in that time please contact us at doctorwhoannual@aol.co.uk - and always remember to check your spam folder.

we cannot and will not, make transactions on behalf of others.